Preparation of Biomaterials Composite with Mechanically Coated Particles

S. KANGWANTRAKOOL, Aki TAKENAKA,* J. SUWANPRATEEB** and Kunio SHINOHARA*

School of Ceramic Engineering, Institute of Engineering, Suranaree University of Technology, Nakhon Ratchasima 30000, Thailand *Division of Materials Science and Engineering, Graduate School of Engineering, Hokkaido University,

Nishi 8, Kita 13jo, Kita-ku, Sapporo-shi 060-8628

**National Metal and Materials Technology Center, Ministry of Science, Technology and Environment, Pathumthani 12120, Thailand

機械的被覆粒子による生体系複合材の調製

S. Kangwantrakool · 竹中亜紀* · J. Suwanprateeb** · 篠原邦夫*

School of Ceramic Engineering, Institute of Engineering, Suranaree University of Technology, Nakhon Ratchasima 30000, Thailand *北海道大学大学院工学研究科物質工学専攻微粒子工学研究室, 060-8628 札幌市北区北13条西 8

**National Metal and Materials Technology Center, Ministry of Science, Technology and Environment, Pathumthani 12120, Thailand

New preparation routes have been investigated for enhancing mechanical properties of a biomaterial composite consisting of with high-density polyethylene (HDPE) reinforced with hydroxyapatite (HA). HA was used as fine particles to coat each coarse particle of HDPE with an elliptical-rotor-type mixer and with a high-speed rotational impact blending machine. The effect of particle size of HDPE and mixing conditions were studied on mechanical properties of the composite material, such as rotor speed, total treatment time, number of preparation steps and total volume fraction of HA. In comparison, it was found that the embedment besides uniform coating and dispersion of HA fine particles onto the surface of HDPE core particle was easily achieved by rotational impact blending, due to high impact energy. This yielded relatively high properties. However, multi-coating steps or layers were required due to a high percentage of powder loss during operation. In contrast, uniform and tight coating of core particles was performed without particle loss by elliptical-rotor-type mixing. Nevertheless, due to a slight embedment of fine particles by gentle shear and compressive stress, HA could not disperse uniformly due to aggregates generated by the molten HDPE of core particles escaped through the thick and loose coating layer during material formation. This resulted in a weak bonding among coated particles to yield lower mechanical properties. [Received May 16, 2005; Accepted November 17, 2005]

Key-words: Coated particle, Rotational impact blending, Elliptical-rotor-type mixer, Composite biomaterials

1. Introduction

High density polyethylene (HDPE) reinforced with hydroxyapatite (HA) is one of composite biomaterials, which has been developed since early 1980s as an analogue for bone replacement. Bonfield et al. employed HA particles of 10-40% by volume dispersed in HDPE matrix by means of a twin-screw extruder as a macroscopic mixing method.¹⁾ It was demonstrated that an optimum combination of mechanical and biological performance was achieved with the composite containing HA of 40% by volume.²⁾ Such a composite has a modulus value approaching to that of cortical bone, superior toughness and considerably high bioactivity. The close modulus matching of the composite is promising to solve the problem of implants produced with conventional materials which have much higher modulus values than the bone. Implants made of the HA/HDPE composites encouraged bone apposition rather than fibrous encapsulation, which was encountered with other implant materials.³⁾ Recent progress in hydrostatic extrusion of HA/HDPE has indicated that composites with higher modulus (Young's as well as flexural modulus) and strength within the bounds of cortical bone can be manufactured for major load bearing skeletal implants.⁴⁾ Various aspects of HA/HDPE composites have been investigated since their invention. One particular topic of great interest is the mechanical properties of HA/HDPE composites. Tensile modulus and strength of HA/HDPE composites increased significantly with HA volume fraction, while the fracture strain decreased.⁵⁾ Necking was noted only for composites with less than 20% of HA during a tensile test. At higher HA volume, composites exhibited considerable ductility. As the HA filler content increased, the recorded stressstrain curves got steeper and the elongation at yield lower. For composites with 45% of HA, the elongation at yield was equal to that at breaking point as the fracture occurred without any yield. At this HA volume fraction, the material fractured with reduced tensile strength. HA/HDPE composites exhibited a sensitivity of modulus and strength to the strain rate as well. Some results obtained from HA/HDPE composites were already reported.⁶⁾⁻⁸⁾

Besides the composition, the uniformity of the distribution of HA particles in HDPE matrix should also influence the mechanical properties of the composite materials. In general, it is almost impossible to achieve the uniform mixing of fine particles of a few micrometers in diameter, in other words, the microscopic mixing by conventional powder mixing such as ball milling, commercial mixing and extrusion. One of the approaches to enhance particle mixing is the preparation of an ordered mixture using coated particles. The fine particles are fixed on the large one that acts as a core particle. Thus, the highly uniform dispersion of fine particles as well as the large ones is attained in a particle scale. Undoubtedly, the final microstructure of the formed composite sample should correspond to the characteristics of particle mixture.⁹⁾

This paper concentrates on the feasibility study of improving mechanical properties of HA/HDPE composites by utilizing coated particles due to microscopic mixing. HA is used as fine particles to coat each coarse particle of HDPE with a high-speed elliptical-rotor-type mixer and a high-speed rotational impact blending machine for comparison. As the mixing conditions, the rotor speed, the total treatment time, the number of preparation steps and the total volume fraction of HA are changed for different particle sizes of HDPE. The formed sheet of the composite material is investigated on the relationship between the apparent structure and the tensile strength and Young's modulus.

2. Materials and experimental procedures

2.1 Apparatus

2.1.1 Elliptical-rotor-type mixer

For the preparation of particle mixture, Theta-compser (Tokuju Manufacture Co.) was used, as shown in **Fig. 1**.⁷⁾ The process consists of a slowly rotating elliptical vessel at around 30 rpm and a faster elliptical rotor at 500-3000 rpm. As the rotor inversely rotates inside the vessel, the powder mixture consisting of large and small particles is subjected to shear and compressive stresses, as it is forced to be brought into the small clearance between the vessel and the rotor. As the rotor continues to move and the clearance changes, there occurs bulk mixing of the large and small particles.

2.1.2 Rotational impact blending machine

For the preparation of surface composite particles, Hybridizer (Type NHS-1; Nara Machinery Co.) was applied, as schematically shown in **Fig. 2**. The coating chamber is surrounded with a jacket in which coolant is circulated. This processing can be summarized as follows: particles inside the casing of Hybridizer are mixed and circulated in an air stream caused with a high-speed rotating rotor, and are hit repeatedly among other particles, the wall of a stator and the blades of the rotor. As a result of these mechanical actions, small particles become fixed on the surface of large ones. Hybridizer can be operated by changing the rotational speed for a certain period of treatment time.⁸⁾

2.2 Raw materials

HDPE particles (HE-3040, Sumitomo Seika Co., Ltd.), having a density of 0.975 g/cm^3 and mean particle size of 7.2

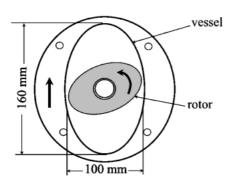


Fig. 1. Schematic diagram of elliptical-rotor-type powder mixer, Theta-composer.

and 12 μ m, were used as a core material and HA powder (HAP-100, Taihei Chemical Industrial Co., Ltd.) having a density of 2.888 g/cm³ and a mean particle size of 0.2 μ m, was employed as fine coating particles for both elliptical-rotor-type mixer and high-speed rotational impact blending machine.

2.3 Powder preparations

2.3.1 Mixing ratio

When the surface of a coarse particle is coated with a monolayer of fine particles, the number of fine particles, N, depends on their geometrical arrangement. The maximum number, $N_{\rm m}$, corresponds to the case of hexagonal close packing of equal-sized spheres on a plane and is given by Jones and Pipel.⁹⁾

$$N_{\rm m} = \frac{2\pi}{\sqrt{3}} \left(\frac{D}{d} + 1\right)^2 \tag{1}$$

where D is the diameter of coarse particle, and d is the diameter of fine particle.

Then the mixing ratio of small coating component, $M_{\rm r}$, is given as

$$M_{\rm r} = \frac{N_{\rm m} \cdot d^3}{N_{\rm m} d^3 + D^3} \tag{2}$$

In the present experiment the composition of HA/HDPE composite was chosen as 10, 20, 30 and 40% by volumetric percentage of HA particles.

2.3.2 Surface coating

The particle preparations with Hybridizer and Thetacomposer were carried out by several steps to form multilayer coated particles suggested by Koishi et al.¹⁰⁾ The steps and mixing conditions of each method are shown in **Tables 1** and **2**.

2.4 Sample preparation

Composite sheets of 2 mm in thickness were prepared by a compression moulding technique. Thus, after the powder had

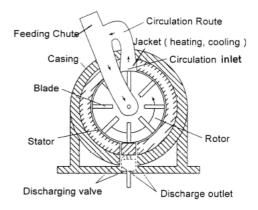


Fig. 2. Illustration of treatment chamber of Hybridizer for fabricating coated particles.

Table 1. Mixing Conditions with Hybridizer for HA/HDPE Composites

	Rotational speed, Treatment time					
Mixing condition	14,000 rpm, 5 min					
		Number step	of preparation		7	HDPE
Sample	1 st step	2 nd	3 rd	4 th	Total vol%HA	(µm)
•	(vol%HA)	(vol%HA)	(vol%HA)	(vol%HA)		
HYB1-1	3	7	-	-	10	
HYB1-2	3	17	-	-	20	12
HYB1-3	3	17	10	-	30	
HYB1-4	3	17	10	10	40	

Table 2.	Mixing C	Conditions	with	Theta-Composer	for	HA/HDPE
Composit	es					

Sample			Step	Time/step	Total time	HDPE	Rotor speed
	(vol%)	(vol%)	(no.)	(min)	(min)	(µm)	(rpm)
Z1·1	10		1		10		
Z1-2	20	10	2	10	20	7.2	1050
Z1·3	30	10	3	10	30	1.2	1050
Z1·4	40		4		40		
Z2-1	10		1	1 0	10	12	1050
Z2-2	20	10	2		20		
Z2-3	30		3		30		
Z2-4	40		4		40		
Z3·1		20	2		20		
Z3-2	40	10 5	4	10	40	7.2	1050
Z3-3			8		80		
Z4·1				5	20		
Z4-2	40	10	4	10	40	7.2	1050
Z4·3				15	60		
Z5·1		40 10	4	10	40	7.2	900
Z5-2	40						1050
Z5·3							1200

been dried in an oven at 80° C for 24 h, the coated powders were poured into a flash mold. The molding temperature was around 200°C.

2.5 Mechanical properties and microstructures

The specimens were tested on a universal tensile testing machine (Instron 4502) at a crosshead speed of 0.5 mm min⁻¹ as a standard specimen Type 2 of ASTM D 638. For microstructure analysis, the dispersion and distribution of HA particles in the HDPE matrix were investigated for composites of all HA volume fractions after mixing and compression molding. The specimen preparation procedure included sectioning, mounting, grinding, polishing and ultrasonic bath cleaning. Specimens were polished progressively using suspensions of alumina down to 0.1 mm in particle size. The polished surfaces were coated with gold and examined by means of scanning electron microscopy (SEM; JSM-5410, JEOL Ltd., Tokyo).

3. Results and discussion

3.1 Coated particles

Figure 3 shows the coated particles prepared with Hybridizer and Theta-composer devices. It can be seen that both preparation techniques produced totally different morphology of the coated particles. Tight or dense coating and embedment of HA fine particles onto the surface of HDPE core particle was easily achieved by high-speed rotational impact blending with Hybridizer. The coated layer was observed to be plate-like. In contrast, Theta-composer yielded loose coating, and individual HA particles could be observed to stick to one another as a coated shell.

3.2 Effect of total volume percentage of HA on mechanical properties

At the same percentage of HA with a HDPE core particle of 12 μ m, composites prepared by Hybridizer technique yielded higher tensile strength and Young's modulus than those prepared by Theta-composer one, as shown in **Figs. 4** and **5**. In the case of Hybridizer, both of strength and modulus increased with HA content, while they somewhat decreased in the case of Theta-composer. This is due to the gentle shear and compressive stress with Theta-composer giving rise to the loose coating to generate the aggregates for ineffective HDPE bonding layer. This caused weak grain boundary among individual HA and HDPE particles during processing of thermal




Fig. 3. SEM photos of coated particles prepared by means of (a) Hybridizer and (b) Theta-composer with 40 vol%HA.

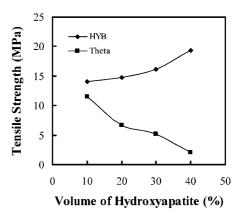


Fig. 4. Variation of tensile strength of HA/HDPE composite sheet with HA volume percentage of coated HDPE particles of $12 \,\mu m$ prepared by means of Hybridizer (HYB) and Theta-composer.

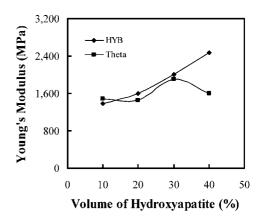


Fig. 5. Variation of Young's modulus of HA/HDPE composites with HA volume percentage by means of Hybridizer (HYB) and Theta-composer.

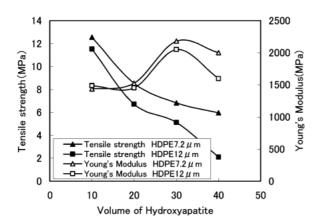


Fig. 6. Variation of tensile strength and Young's modulus with HA volume percentage for HDPE core particles of different sizes by means of Theta-composer.

forming which may not be sufficient to transfer the stress from the HDPE matrix to the HA filler under static loading conditions. This accounts for the reduction in the yield strength of the composite with increasing HA volume percentage. In contrast, high uniform dispersion based on individual particle coating and tight coating layer of HA in the part of molten layer of HDPE with Hybridizer caused strong grain boundary physically among individual HA and HDPE particles to yield higher mechanical properties.

3.3 Effect of HDPE particle size on mechanical properties

It was observed that different median sizes of HDPE core particle of 7.2 and $12 \,\mu$ m prepared by means of Theta-composer influenced the mechanical properties. Smaller HDPE yielded higher mechanical properties due to larger specific surface area or more contact points among HDPE and HA particles,⁶⁾ as shown in **Fig. 6.** However, the tensile strength of the composite still decreased with increasing volume percentage of HA, which is caused by the loose coating layer or the slight molten HDPE bonding with HA particles with Theta-composer, as mentioned in the Section 3.1. Also, Young's modulus of the composite initially increased with the HA content and started to decrease at around 30% volume fraction of HA. Further addition of HA will cause the reduction in composite modulus due to decrease in the amount of molten HDPE to spread all over the surfaces of HA particles.

3.4 Effect of number of preparation steps on mechanical properties

In order to investigate the effect of the number of preparation steps on mechanical properties, the HA/HDPE composites were prepared by several coating steps (2, 4 and 8 steps) with Theta-composer, as listed in Table 2. It could be seen in Fig. 7 that the highest tensile strength was obtained by 4 steps of preparation. This is because HDPE core particles could spread out of the relatively thin and loose HA coating layer of individual coated particles to form the network of bonding layer among HA/HDPE coated particles and yield high strength, as illustrated in Fig. 8(b). The moderate strength was obtained by 2 steps due to HA aggregation which came from the excess amount of HA for each layer to be embedded into the surface of HDPE core particle at each time of the coating step, as shown in Fig. 8(a) and Fig. 9. However, the preparation by 8 steps generates too dense coating layer of HA, that is, the coating layer is hard enough to prevent the molten HDPE from spreading out sufficiently or flowing out

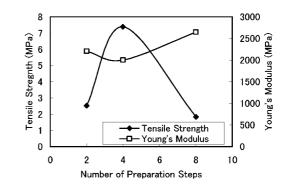


Fig. 7. Variation of tensile strength and Young's modulus with step number of preparation for HA/HDPE composites by means of Theta-composer with the same total volume percentage of HA.

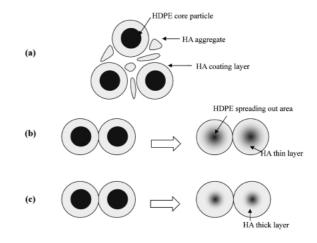


Fig. 8. Illustration of melt flow behavior of HDPE core particles during thermal forming processing of HA/HDPE composites with (a)HA aggregates, (b) HA loose coating layer and (c) HA dense coating one.


through the dense HA layer from inside to outside during compression molding. Thus, the reduction in HDPE bonding layer between individual coating particles of HA causes lower strength, as illustrated in Fig. 8(c). As compared with (c), (b) should have some cracks inside the coating layer for the molten HDPE to flow out. Young's modulus of the composites prepared by 2 and 8 steps gave higher modulus than that by 4 steps, as shown in Fig. 7, This is because these composites had lower amount of HDPE bonding layer between individual coating particles of HA and the fragments of coated particles in the mixture were obtained, as shown in Fig. 9.

3.5 Effect of total treatment time on mechanical properties


HA/HDPE composites were prepared with different total treatment times of 20, 40 and 60 min, as mentioned in Table 2. **Figure 10** represents the highest tensile strength of composites with the treatment time of 40 min, and the moderate strength was obtained with 20 min and the lowest one with 60 min. The explanation of these results is the same as that of the effect of step number for preparation, as mentioned in Section 3.4, and that of Young's modulus as well, as shown in Fig. 10.

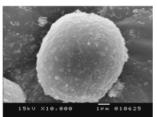
3.6 Effect of rotor speed on mechanical properties

HA particles were uniformly dispersed by coating and embedment on the surface of HDPE particles at rotor speed of 1050 rpm with Theta-composer. While, incompletely coated









4 steps for 40 min

 13kU X2+000
 10km 010625

8 steps for 80 min

Fig. 9. HA/HDPE coated particles prepared by means of Thetacomposer with different number of steps.

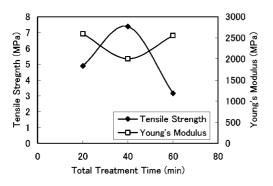


Fig. 10. Variation of tensile strength and Young's modulus of HA/ HDPE composites with total treatment time for preparation by means of Theta-composer.

particles were obtained at 900 rpm due to lacking in shear energy at low speed of the rotor, and fragment particles due to excess speed of the rotor at 1200 rpm, both of which yielded the lower strength of composites, as shown in **Figs. 11** and **12**. Higher Young's modulus of the composites prepared at 900 and 1200 rpm are represented in Fig. 11, as compared with the case of 1050 rpm. This is because the composites prepared at 900 and 1200 rpm are lacking in the amount of HDPE bonding layer among individual coated particles and the fragment particles in the mixture, respectively, as shown in Fig. 12.

4. Conclusions

The coating and embedment of HA fine particles onto the surface of HDPE core particle was easily achieved by high-

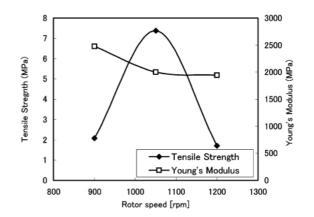




Fig. 11. Variation of tensile strength and Young's modulus of HA/HDPE composites with rotor speed for preparation by means of Theta-composer.





1200 rpm

Fig. 12. SEM photos of coated particles prepared by means of Theta-composer with different rotor speeds.

speed rotational impact blending due to high impact energy. And the uniform dispersion of HA in the formed composite material yielded relatively high mechanical properties. But, the multi-coating steps or layers were required owing to high percentage of powder loss during operation, and there are optimum numbers of coating layers due to densification of multi-layers under high impact to prevent the spreading out of the molten HDPE during the compression molding.

On the other hand, uniform and loose coating of core particles was performed without particle loss during operation by elliptical-rotor-type mixing. However, owing to the slight embedment of fine particles due to gentle shear and compressive stress, the weak bonding among HA and HDPE coated particles yielded the lower mechanical properties. The excess increase in HA volume fraction leads to a decrease in tensile strength and to an increase in Young's modulus due to less embedment and dispersion. The smaller HDPE core particles increased both tensile strength and Young's modulus of the composites due to larger specific surface.

Finally, the mixing conditions of Theta-composer as well as Hybridizer exhibit the approximate conditions to enhance the mechanical properties of HA/HDPE composites, which include the rotor speed, the total treatment time and the number of preparation steps besides the total volume fraction of HA.

Acknowledgements Authors are grateful to Nara Machinery Co., Ltd., for allowing us to use a large scale of Hybridizer equipment. Tokuju Manufactuary Co., Ltd., was also so kind to lend us Theta-composer to prepare the coated particles as a different approach. Miss Achariya Rakngarm contributed to initiate the preparation of present coated particles with Hybridizer and found suitable operational conditions.

- References
- 1) Bonfield, W., Grynpas, M. D., Tully, A. E., Bowman, J. and Abram, J., *Biomaterials*, Vol. 2, pp. 185-186 (1981).
- 2) Bonfield, W., Ann. NY Acad. Sci., Vol. 523, pp. 173-177 (1988).
- Tanner, K. E., Downes, R. N. and Bonfield, W., Brit. Ceram. Trans., Vol. 93, pp. 104–107 (1994).
- 4) Wang, M., Ward, I. M. and Bonfield, W., Hydroxyapatitepolyethylene composites for bone substitution: effects of hydrostatic extrusion. In: Scott ML, editor. Proc 11th Int Conf Composite Materials. Gold Coast, Australia, July 1997. Cambridge: Woodhead Publishing, Vol. 1, pp. 488-495 (1997).
- Wang, M., Joseph, R. and Bonfield, W., *Biomaterials*, Vol. 19, pp. 2357-2366 (1998).
- Wang, M., Porter, D. and Bonfield, W., Brit. Ceram. Trans., Vol. 93, pp. 91–95 (1994).
- Suwanprateeb, J., Tanner, K. E., Turner, S. and Bonfield, W., J. Mater. Sci.: Mater. in Med., Vol. 8, pp. 469-472 (1997).
- Suwanprateeb, J., Tanner, K. E., Turner, S. and Bonfield, W., J. Biomed. Mater. Res., Vol. 39, pp. 16-22 (1998).
- Pfeffer, R., Dave, R. N., Wei, D. and Ramlakhan, M., *Powder Tech.*, Vol. 117, pp. 40-67 (2001).
- Kangwantrakool, S. and Shinohara, K., J. Chem. Eng. Jpn., Vol. 34, pp. 1486-1492 (2001).